Association Between Duration of Untreated Psychosis and Outcome in Cohorts of First-Episode Patients

A Systematic Review

Max Marshall, MD; Shon Lewis, MD; Austin Lockwood, RMN; Richard Drake, PhD; Peter Jones, PhD; Tim Croudace, PhD

Context: Duration of untreated psychosis (DUP) is the time from manifestation of the first psychotic symptom to initiation of adequate treatment. It has been postulated that a longer DUP leads to a poorer prognosis. If so, outcome might be improved through earlier detection and treatment.

Objectives: To establish whether DUP is associated with prognosis and to determine whether any association is explained by confounding with premorbid adjustment.

Data Sources: The CINAHL (Cumulative Index to Nursing and Allied Health), EMBASE, MEDLINE, and PsychLIT databases were searched from their inception dates to May 2004.

Study Selection: Eligible studies reported the relationship between DUP and outcome in prospective cohorts recruited during their first episode of psychosis. Twenty-six eligible studies involving 4490 participants were identified from 11 458 abstracts, each screened by 2 reviewers.

Data Extraction: Data were extracted independently and were checked by double entry. Sensitivity analyses

were conducted excluding studies that had follow-up rates of less than 80%, included affective psychoses, or did not use a standardized assessment of DUP.

Data Synthesis: Independent meta-analyses were conducted of correlational data and of data derived from comparisons of long and short DUP groups. Most data were correlational, and these showed a significant association between DUP and several outcomes at 6 and 12 months (including total symptoms, depression/anxiety, negative symptoms, overall functioning, positive symptoms, and social functioning). Long vs short DUP data showed an association between longer DUP and worse outcome at 6 months in terms of total symptoms, overall functioning, positive symptoms, and quality of life. Patients with a long DUP were significantly less likely to achieve remission. The observed association between DUP and outcome was not explained by premorbid adjustment.

Conclusions: There is convincing evidence of a modest association between DUP and outcome, which supports the case for clinical trials that examine the effect of reducing DUP.

Arch Gen Psychiatry. 2005;62:975-983

Author Affiliations: Division of Psychiatry, University of Manchester, Manchester (Drs Marshall, Lewis, and Drake and Mr Lockwood); Department of Psychiatry, University of Cambridge, Cambridge (Drs Jones and Croudace), England. URATION OF UNTREATED psychosis (DUP) is defined as the time from manifestation of the first psychotic symptom to

initiation of adequate antipsychotic drug treatment. It is to be distinguished from duration of untreated illness, which has the same end point but begins with the emergence of the first symptom.¹ It has been postulated that untreated psychosis has a toxic effect through some unknown neurologic or psychological mechanism so that patients with a longer DUP have a poorer prognosis.² If this proposition is correct, then reducing DUP through earlier detection and treatment should improve outcome.³ The postulated benefit of reducing DUP has been 1 of several arguments used to justify the establishment of early intervention services in the United States, Canada, Australia, and several European countries.⁴ For example, in England, under the National Health Service Plan, 50 early intervention teams have been established at a cost of £70 million.⁵

However, despite the rush to establish early intervention services, the existence of an association between DUP and outcome, whether causal or not, remains to be convincingly demonstrated. For example, a recent nonsystematic review⁶ concluded that the evidence for an association was conflicting, another¹ that the evidence was convincing only for positive symptoms, and a third⁷ that the evidence showed that DUP had a considerable effect across a range of outcomes. These differing conclusions reflect the complex nature of the available evidence, which includes retrospective studies from before and after the introduction of neuroleptic agents; several small, placebocontrolled trials of neuroleptic drug treatment or neuroleptic drug withdrawal; and follow-up studies.⁸

Follow-up studies of first-episode cohorts are, at present, the most satisfactory source of evidence for or against the postulated link between DUP and outcome, for 3 reasons. First, follow-up studies of firstepisode cohorts are amenable to meta-analysis because they are fairly numerous and of similar design. Second, first-episode follow-up studies are likely to provide the best estimates of DUP because they collect this information at first presentation. Third, firstepisode studies are not biased toward patients who experience multiple hospital admissions.9 The main aim of this review, therefore, is to apply systematic techniques of data ascertainment, quality assessment, data extraction, and synthesis to first-episode cohort studies to establish whether they showed evidence of an association between DUP and outcome.

It has been suggested that premorbid adjustment is the most likely confounder of any association between DUP and outcome on the grounds that people with poor premorbid adjustment are not only less likely to seek psychiatric care but also more likely to have a poor prognosis.¹⁰ The secondary aim of this review, therefore, is to determine the extent to which premorbid adjustment explained any identified association between DUP and outcome.

METHODS

DATA SOURCES

This review aimed to identify all prospective cohort studies available for review by May 2004 that had examined the relationship between DUP and outcome in patients with their first episode of psychosis. Unlike randomized controlled trials, firstepisode cohort studies are not well indexed; therefore, a search strategy was generated empirically by examining the indexing of potentially eligible studies in the personal databases of the reviewers. This search strategy (available on the study Web site at http://www.lantern-centre.org.uk/dup), which aimed at sensitivity rather than specificity, was then applied to the following databases: CINAHL (Cumulative Index to Nursing and Allied Health) (January 1982 to May 2004), the Cochrane Schizophrenia Group Register (Issue 1, 2004), EMBASE (January 1980 to May 2004), MEDLINE (January 1966 to May 2004), and PsychLIT (January 1967 to May 2004). The sensitivity of the search was examined by scrutinizing the reference lists of the relevant studies and reviews detected by the search. The authors of included studies were contacted when further information was needed.

STUDY SELECTION

Only studies of first-episode cohorts were eligible. Studies were excluded if they were restricted to patients younger than 16 years or older than 60 years, had a follow-up rate of less than 50%, only correlated DUP with measures of brain structure or cognitive functioning, or reported duration of untreated ill-

ness rather than DUP. Each abstract was screened by 2 of 3 reviewers (M.M., A.L., and T.C.), and copies of potentially relevant articles were requested. The reference lists of all requested articles were scrutinized to ensure that no relevant studies had been overlooked. Requested articles were reviewed independently (by M.M. and A.L.), and a table of included studies was constructed. Any disagreements were resolved by discussion with a third reviewer (S.L.).

DATA EXTRACTION

Direct measures of psychopathologic characteristics were selected as the primary outcome variables because of their presumed proximity to the core disease process in schizophrenia. These measures included positive symptoms, negative symptoms, symptoms of depression/anxiety, all symptoms (defined as the combined score for negative, positive, and neurotic symptoms), overall functioning (as defined by the composite level of functioning scores on the Global Assessment of Functioning scale,11 the Global Assessment Scale,12 or similar scales), and number achieving remission. Secondary outcome variables were time to remission, relapse (time to relapse and number relapsing), quality of life, and social functioning. These measures were considered secondary because they were more distant from the core disease process and hence were more likely to be affected by social or health service factors. "Disorganized" symptoms were also reported as a secondary outcome when they were reported separately from negative and positive symptoms. It was not possible to impose a common definition of remission; therefore, the definitions used in the original studies are reported.

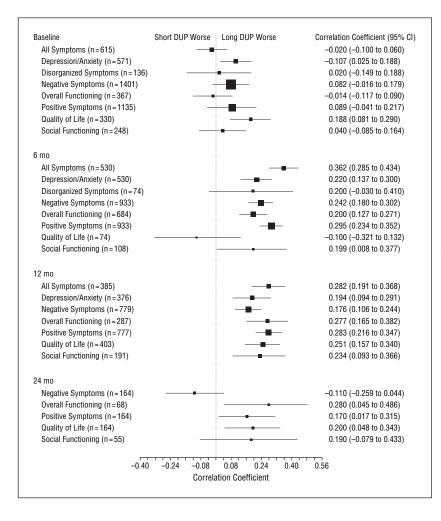
Data on primary or secondary outcomes were excluded if they were collected using unpublished scales.¹³ Data were extracted independently by 2 raters (M.M. and A.L.) and were cross-checked by double entry into a customized database (Access; Microsoft Corp, Redmond, Wash). Any disagreements were resolved by discussion.

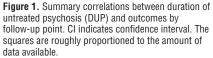
DATA SYNTHESIS

There are no widely agreed-on quality criteria for follow-up studies in general or for studies of DUP in particular. However, there were clear justifications for 4 quality criteria, which were recorded for each included study: restriction of participants to those with schizophrenia-like disorders on the basis of standardized diagnostic criteria because patients with affective psychoses are known to have a shorter DUP and a better prognosis¹; outcome should be assessed blind to DUP status because such knowledge might bias raters' assessments of outcome; achieving a follow-up rate of at least 80% (studies with follow-up rates <50% were not eligible); and use of a standardized method to determine DUP. The sensitivity analyses excluded studies that did not meet these criteria.

All data were entered into a computer program (Comprehensive Meta-Analysis; BioStat, Inc, Englewood, NJ), which was used to perform the computations.¹⁴ From the included studies we identified 4 types of data relating to DUP and outcome: correlations, mean differences between long and short DUP groups, number of events in long and short DUP groups, and time to events in long and short DUP groups. Correlational data were preferred to data based on mean differences when a study provided both types of data on the same outcome at the same time because there is no universal agreement on the cutoff point between "long" and "short" DUP and because dichotomizing a continuous variable reduces the resolution of the data.

Correlational data were synthesized into a single correlation coefficient (r) with 95% confidence intervals (CIs), calculated using the Fisher Z transformation.¹⁵ Correlation coef-





ficients were combined irrespective of the method of calculation used in the original study (parametric, nonparametric, or parametric methods on log-transformed data). Because the distribution of DUP is invariably positively skewed, nonparametric or transformed data methods were the most appropriate methods,¹⁵ so a sensitivity analysis was performed that excluded parametric correlations based on untransformed data.

Comparisons between the long and short DUP groups based on continuous data were synthesized by calculating standardized mean differences (Cohen *d*) with 95% CIs. There is no agreed-on cutoff point between long and short DUP, so a range of cutoff points was adopted across the included studies. Consequently, on the relevant Forrest plots, studies are given in descending order from the largest to the smallest cutoff point to permit a visual assessment of any trends related to choice of cutoff point.

Data on the number of events in the long and short DUP groups were synthesized by calculating odds ratios with 95% CIs using the fixed-effects method. Occasionally, the relationship between DUP and outcome was presented in terms of time to events (remission or relapse); these data are presented in the text because insufficient details were available to permit meta-analysis.

Correlational data are given in a Forrest plot in which the summary correlation coefficient for each outcome and the associated 95% CI are plotted against a horizontal axis ranging from -1 to 1 (**Figure 1**). These correlational data were adjusted so that in all cases a result falling to the right of the line of no effect (arising vertically from a correlation of 0) indicated an association between longer DUP and poorer outcome. Data from long vs short DUP group comparisons were

plotted in a similar manner except that the horizontal axis represented the standardized mean difference (available on the study Web site at http://www.lantern-centre.org.uk/dup). Categorical data on remission were plotted on an axis representing the log of the odds ratio. These data are presented in summary form (by follow-up point) and by individual study (Figure 2). In this case, the line of no effect was represented by an odds ratio of 1, and results falling to the right of that line indicated that patients with longer DUP were less likely to achieve remission. All comparisons were subject to a test of heterogeneity to determine whether there was greater variation between the results of the studies contributing to that comparison than would be expected by chance. When heterogeneity was significant, the data were reanalyzed using a random-effects model. The presence of heterogeneity suggests systematic differences between studies that might be related to either the types of participants or the methods used.

To assess the effect of premorbid adjustment as a confounding variable, we identified all included studies that had examined the effect of premorbid adjustment on a statistically significant association between DUP and 1 of the included outcome variables. We then assessed the quality of these analyses according to 2 criteria. The first criterion was adjustment for multiple testing because the commonest scale for measuring premorbid adjustment provides 4 different summary scores (for childhood, early adolescence, late adolescence, and adulthood).¹⁶ The second criterion was that steps were taken to ensure that premorbid adjustment was assessed before onset of the psychotic phase of the disorder. These data are summarized in tabular form.

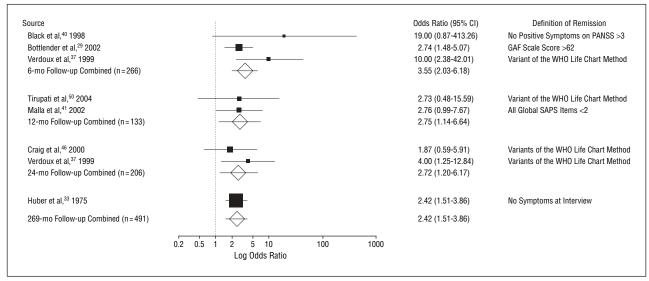


Figure 2. Odds of no remission in the long vs short duration of untreated psychosis (DUP) groups. An odds ratio greater than 1 indicates that individuals in the long DUP group were more likely not to be in remission at the follow-up point. CI indicates confidence interval; PANSS, Positive and Negative Syndrome Scale; GAF, Global Assessment of Functioning; WHO, World Health Organization; and SAPS, Scale for the Assessment of Positive Symptoms. Squares indicate the size of the contribution to the study of the summary odds ratio (diamonds).

RESULTS

Of 11 458 abstracts (including poster presentations) identified by the search strategy, 619 referred to studies that were thought to potentially satisfy the inclusion criteria. After obtaining the full articles for these abstracts, 35 eligible studies were identified, which were described in a total of 172 publications (a study flow diagram is available on the study Web site at http://www.lantern-centre .org.uk/dup). However, 9 of these studies¹⁷⁻²⁵ did not provide quantitative data on the primary or secondary outcomes, so the final sample consisted of 26 studies²⁶⁻⁵⁰ involving 4490 participants (**Table**) (the full reference list is available on request).

In the 26 studies providing data, the mean age of participants at presentation was 27.8 years, with women composing 39% of the sample. The mean DUP was 124 weeks, although this value decreased to 103 weeks after the exclusion of an extreme outlier.⁵⁰ Twenty studies were restricted to participants with schizophrenia or schizophrenia-like disorders, 2 reported data separately for schizophrenia and all other psychoses, and 4 reported data for all psychoses only. Twelve studies reported the use of a systematic method to assess DUP.

EFFECT OF DUP ON OUTCOME

Figure 1 displays summary correlations between DUP and primary or secondary outcomes at first presentation and at 6-, 12-, and 24-month follow-up. These data show a distinct temporal pattern in which correlations between DUP and outcome were small or nonsignificant at first presentation but became statistically significant for most outcomes by 6- and 12-month follow-up. Thus, at baseline, the only statistically significant correlations between DUP and outcome were for 1 primary outcome (depression/anxiety) and 1 secondary outcome (quality of life). However, by 6 months there were statistically significant correlations between DUP and all 5 primary outcomes and 1 secondary outcome (social functioning), and by 12 months there were statistically significant correlations between DUP and all outcomes for which data were available. In all cases, a longer DUP was associated with a worse outcome. By 24 months, the quantity of data were substantially reduced, being derived from only 2 studies^{39,47} and 232 patients. Nonetheless, there were still statistically significant correlations between longer DUP and worse outcome for overall functioning, positive symptoms, and quality of life but not for negative symptoms or social functioning.

Data based on comparisons between the long and short DUP groups are available on the study Web site at http: //www.lantern-centre.org.uk/dup. These data, although based on smaller numbers of patients, showed a pattern similar to the correlational data. At first presentation there were statistically significant differences between the long and short DUP groups only on negative symptoms and quality of life. However, by 6 months there were statistically significant differences between the long and short DUP groups on all symptoms, overall functioning, positive symptoms, and quality of life (the long DUP group was worse in all cases) but not on depression/ anxiety (for which data were limited to 19 patients) and negative symptoms. No data were available from long vs short DUP group comparisons at 12-month follow-up, but data were available at 24 months from 1 study⁴⁶ and at 15 years from another study²⁸ for 4 primary outcomes (depression/anxiety, negative symptoms, overall functioning, and positive symptoms). There were no statistically significant differences between the long and short DUP groups on any outcome at 24 months; however, at 15 years the long DUP group was significantly worse on depression/anxiety, overall functioning, and positive symptoms but not on negative symptoms.

Source	Year Recruitment Began	Country	Cohort Size, No.	Eligibility*	Diagnostic Method	Definition of DUP	DUP Scale	Follow-up, mo†	Rater Blind	DUP, Mean (Median), wk	Follow-u %
Barnes et al, ²⁶ 2000	1998	United Kingdom	136	Schizophreniform	DSM-IV	First psychotic symptom to neuroleptic treatment	SM	1.5	Unclear	59	90.6
Drake et al, ²⁷ 2000	1997	United Kingdom	248	Schiz spectrum	DSM-IV	First psychotic symptom to hospital admission	No	2.5	No	36 (12)	86.7
Bottlender et al, ²⁸ 2000	1980	Germany	998	Schiz spectrum	ICD-9	First psychotic symptom to hospital admission	No	180	Unclear	NA	100
Bottlender et al, ²⁹ 2002	1995	Germany	196	Schiz spectrum	ICD-10	First psychotic symptom to hospital admission	No	6.0‡	Unclear	NA	100
Fuchs and Steinert, ³⁰ 2004	1999	Germany	50	Schizophreniform	ICD-10	First psychotic symptom to hospital admission	IRAOS	12	Unclear	68 (8)	60.0
Browne et al, ³¹ 2000	1995	Ireland	78	Schizophrenia	<i>DSM-IV</i> /SCID	First psychotic symptom to neuroleptic treatment	SM	0.0	Unclear	28.6	NA
Wiersma et al, ³² 1998	1978	The Netherlands	82	Schiz spectrum	ICD-9/PSE	First psychotic symptom to contact	No	180.0	Unclear	10.3	80.5
Huber et al, ³³ 1975	1945	Germany	502	Schizophrenia	Unclear	Unclear	No	268.8	Unclear	NA	Unclea
Kalla et al, ³⁴ 2002	1992	Finland	49	Schiz spectrum	DSM-III-R	First psychotic symptom to hospital admission	No	0.0	Unclear	16	NA
Larsen et al, ³⁵ 2000	1993	Norway	43	Schiz spectrum	<i>DSM-III-R/</i> SCID	First psychotic symptom to hospital admission	SM	12.0	Unclear	114 (26)	100
Melle et al, ³⁶ 2004	1997	Scandinavia	281	Schiz spectrum	DSM-IV/SCID	First psychotic symptom to neuroleptic treatment	SM	3.0	Unclear	49.4 (10)	100
Kalla et al, ³⁴ 2002	1997	Madrid	37	Schiz spectrum	<i>DSM-III-R/</i> SCID	First psychotic symptom to hospital admission	No	0.0	Unclear	39.6	NA
Verdoux et al, ³⁷ 1999	1996	France	65	All psychoses	DSM-IV	First psychotic symptom to hospital admission	SM	24.0	Unclear	103 (12.8)	90.8
Ucok et al, ³⁸ 2004	1996	Turkey	79	Schizophrenia	<i>DSM-IV</i> /SCID	First psychotic symptom to hospital admission	No	6.0‡	Unclear	(26)	100
Addington et al, ³⁹ 2004	1999	Canada	278	Schiz spectrum	<i>DSM-IV</i> /SCID	First psychotic symptom to neuroleptic treatment	IRAOS	24	Yes	84.2 (28)	59
Black et al, ⁴⁰ 2001	1998	Canada	19	Schiz spectrum	DSM-IV	First psychotic symptom to neuroleptic treatment	IRAOS	6.0	Unclear	83.1	100
Malla et al, ⁴¹ 2002	1999	Canada	88	All psychoses	DSM-IV/SCID	First psychotic symptom to neuroleptic treatment	IRAOS	12	Unclear	68.1 (3.9)	79
Haas and Sweeney, ⁴² 1992	NA	United States	71	Schiz spectrum	<i>DSM-III-R/</i> SCID	First psychotic symptom to hospital admission	No	0.0	Unclear	156	100
Loebel et al, ⁴³ 1992	1986	United States	118	Schiz spectrum	RDC	First psychotic symptom to neuroleptic treatment	No	Unclear	Yes	71	88.1
Ho et al, ⁴⁴ 2000	1988	United States	74	Schizophrenia	DSM-IV/CASH	First psychotic symptom to neuroleptic treatment	No	6.0	No	60.8	Unclea

(continued)

Source	Year Recruitment Began	Country	Cohort Size, No.	Eligibility*	Diagnostic Method	Definition of DUP	DUP Scale	Follow-up, mo†	Rater Blind	DUP, Mean (Median), wk	Follow-up, %
Szymanski et al, ⁴⁵ 1996	1992	United States	36	Schizophreniform	<i>DSM-III-R/</i> SCID	Unclear	No	6.0	Unclear	166.4	100
Craig et al, ⁴⁶ 2000	1989	United States	155	Both	<i>DSM-III-R/</i> SCID	First psychotic symptom to hospital admission	No	24.0	No	NA (14)	96.1
Keshavan et al, ⁴⁷ 2003	2000	United States	104	All psychoses	DSM-IV/SCID	First psychotic symptom to hospital admission	SM	24.0	No	95.7 (34.1)	65.4
Fresan et al, ⁴⁸ 2003	1997	Mexico	63	All psychoses	<i>DSM-III-R/</i> SCAN	First psychotic symptom to hospital admission	SM	0.0	Unclear	59.5	NA
Carbone et al, ⁴⁹ 1999	1994	Australia	565	Both	<i>DSM-III-R/</i> RPMI	First psychotic symptom to neuroleptic treatment	RPMI	12.0	Unclear	181 (50)	74.8
Tirupati et al, ⁵⁰ 2004	1985	India	75	Schizophrenia	<i>ICD-9</i> /PSE	First psychotic symptom to neuroleptic treatment	No	12.0	Unclear	796.0	100

Abbreviations: CASH, Comprehensive Assessment of Symptoms and History; DUP, duration of untreated psychosis; IRAOS, Interview for the Retrospective Assessment for the Onset of Schizophrenia; NA, not available; PSE, Present State Examination; *RDC, Research Diagnostic Criteria for a Selected Group of Functional Disorders*; RPMI, Royal Part Multidiagnostic Instrument; SCAN, Schedules for Clinical Assessment in Neuropsychiatry; SCID, Structured Clinical Interview for *DSM-III-R*; SM, systematic method (such as applying the Positive and Negative Syndrome Scale retrospectively but not using a specifically developed standardized interview).

*Schizophrenia indicates that the study included only schizophrenia; schizophreniform, the study also included schizophreniform disorders; schiz spectrum, the study also included schizoaffective disorders; all psychoses, the study also included affective psychosis; and both, data were available separately for affective and nonaffective psychoses.

+Follow-up of 0 months indicates that data are available only for initial presentation.

‡Follow-up at hospital discharge is estimated to be 6 months.

A temporal pattern was also seen in the degree of heterogeneity between study estimates of effect size. Thus, at first presentation, statistically significant heterogeneity was present between studies that contributed correlational data on DUP and negative symptoms and on DUP and positive symptoms, but there was no significant heterogeneity at any other follow-up point. The presence of heterogeneity means that estimates of the strength of the correlation showed greater variation between studies than would be expected by chance, which implies that there were systematic differences in the study methods at first presentation. The implications of this finding are discussed in the "Comment" section.

Seven studies^{29,33,37,40,41,46,50} provided data on the number of patients in remission in the long and short DUP groups at 6-, 12-, 24-, and 269-month follow-up. Participants with long DUP were statistically significantly more likely not to achieve remission at all follow-up points (Figure 2). Tests of heterogeneity were not statistically significant despite variation in the definition of remission. Two studies35,49 provided data on length of DUP among participants in remission vs participants not in remission. These data showed that DUP was significantly longer in patients not in remission (n=270; standardized difference, 0.517; 95% CI, 0.121-0.915; P=.01, heterogeneity not significant).^{35,49} Two studies^{32,43} provided data on time to remission, and both showed that it was longer among participants with long DUP. One study⁴³ also showed that the likelihood of remission is reduced in patients with a DUP greater than 1 year, although risk of relapse is not increased.

EFFECT OF PREMORBID ADJUSTMENT

Sixteen multiple regression analyses were identified (from 9 studies) that had examined the effect of adjusting for premorbid adjustment in the presence of a statistically significant association between DUP and 1 or more of the primary or secondary outcome variables (available on the study Web site at http://www.lantern-centre.org.uk /dup). In 4 of 16 analyses, a statistically significant association between DUP and outcome ceased to be significant after controlling for the effects of premorbid adjustment; however, 3 of these analyses were suboptimal according to the quality criteria given in the "Methods" section (2 failed to control for multiple testing, and all 3 failed to ensure that premorbid adjustment was assessed before onset of the disorder). In the remaining 12 analyses, the association between DUP and the outcome variable remained statistically significant despite, in most cases, not controlling for multiple testing. The relationship between DUP and positive symptoms seemed particularly robust, with 4 analyses failing to show any effect of premorbid adjustment.

SENSITIVITY ANALYSES

Full details of the sensitivity analyses on the primary outcome variables at baseline and 6 and 12 months are available on the study Web site at http://www.lantern-centre .org.uk/dup. The sensitivity analyses excluded studies that included individuals with affective psychoses in their cohort, used the Pearson method without log transformation of the data (correlational data only), did not use a standardized method for assessing DUP, or had a follow-up rate of less than 80%. The sensitivity analyses did not substantially alter the findings for any of the main outcome variables. No sensitivity analysis was conducted excluding nonblinded studies because only 2 studies were blinded. The first blinded study³⁹ reported statistically significant correlations between DUP and positive symptoms and quality of life at presentation and at 12- and 24-month follow-up but found no correlation with negative symptoms. The second blinded study⁴³ found a statistically significant association between DUP and level of functioning, but a subsequent study, using hazard ratios, found that DUP was not a significant predictor of first relapse.

COMMENT

This systematic review demonstrates convincing evidence of a modest association between DUP and a broad range of outcomes and shows that the association is not obvious at first presentation (for outcomes other than quality of life) but rather emerges after treatment. The clearest evidence for the association was seen in the correlational data at 6- and 12-month follow-up, where only 2 of 15 comparisons did not reach statistical significance (with both negative comparisons being based on very small data sets). Evidence for the association was also seen in 4 of 6 comparisons at 6 months based on differences between the long and short DUP groups despite the smaller amount of data available for this type of analysis and the lower degree of resolution that it provides. The associations seen in these data were consistent with the review's other finding that patients with longer DUP were less likely to achieve remission. Beyond 12 months, fewer data were available, and the evidence for a continuing association was less clear-cut, although there were suggestions that for some outcomes the association may endure for as long as 15 years after presentation. Whereas, on the basis of correlational data, the association between DUP and outcome was highly consistent, it was not particularly strong, accounting for at best 13% of the variance (in outcome for all symptoms at 6 months). On the other hand, long DUP seemed to account for approximately 1 in 3 to 1 in 4 of those who did not achieve remission (eg, number needed to treat at 6 months was 3.59; 95% CI, 2.55-6.42).

Despite the consistency of the association demonstrated by this meta-analysis, some of the included studies concluded that there was no association. In particular, 3 important US studies^{43,44,46} are sometimes cited as evidence of no association between DUP and outcome. Yet the results of all 3 studies are broadly consistent with the findings of this review. In the Iowa prospective study,⁴⁴ a small sample size meant that although the correlations obtained for positive symptoms and for overall functioning were not significant within the study, their 95% CIs overlapped the estimate of the pooled correlation obtained by this review, and they might have also done so for negative symptoms if disorganized symptoms had not been reported separately. In the Hillside study,⁴³ an initial report found a significant association between DUP and level of remission, but a subsequent study, using hazard ratios, found that DUP was not a significant predictor of first relapse. However, because of the large number of analyses conducted on the data set, this second study used 99% CIs to determine significance and as a result was probably somewhat underpowered. In the Suffolk County study,⁴⁶ there were no significant differences between the long and short DUP groups at 24-month follow-up, but the study did find that fewer patients with long DUP were in remission at 24 months. Although this effect was not statistically significant within the study, the effect size is similar to that found at 24 months by the only other study³⁷ that examined this outcome at the same follow-up point, and the cumulative results from the 2 studies were statistically significant (Figure 2).

Despite the consistency of its findings, this review has 2 key methodological limitations. The first is that only 2 studies used researchers who rated outcome blind to DUP status. Although both blinded studies found evidence of an association between outcome and DUP, we cannot exclude the possibility that in other studies the ratings of outcome may have been biased by raters' previous knowledge of participants' DUP. Any future follow-up studies of first-episode cohorts should ensure that they use raters who are blind to DUP status. The second limitation is that there were insufficient data to permit a formal analysis of publication bias for any individual outcome. However, the consistency of results across outcomes and methods of analysis and the inclusion of several large studies suggest that this is an unlikely explanation for the findings.

Two incidental findings of the review are of interest and might be related. First, in long vs short DUP group comparisons (see the study Web site at http://www .lantern-centre.org.uk/dup), there was no obvious relationship between the effect size and the cutoff point chosen to define the long and short DUP groups. Second, heterogeneity in effect size between studies was frequent at first presentation but absent at follow-up. These observations are compatible with a recently advanced hypothesis that the long-term harm caused by psychosis occurs principally in the first few months or even weeks after onset.²⁷ This hypothesis would explain the first observation because only the choice of a cutoff point very close to the onset of psychosis would have any noticeable effect on the size of the difference in outcome between the long and short DUP groups. The hypothesis would also explain the second observation because it implies that people with short DUP, who tend to respond quickly to treatment, would also make the predominant contribution to any observed correlation between DUP and outcome. Hence, studies that performed their "baseline" assessment before treatment began would find no relationship between DUP and outcome, whereas those that delayed assessment until a few days after treatment commenced would find a substantial difference. The result would be substantial heterogeneity between studies at baseline, which would disappear at subsequent follow-up points, as observed in this review.

The presence of an association between DUP and outcome does not prove that untreated psychosis causes poor outcome. The association might be because outcome and DUP are correlated with a third variable. However, we found little evidence to support the hypothesis that this third variable is premorbid adjustment.

It is not possible to be certain how far, if at all, reducing DUP will improve outcome. However, it seems likely that efforts to directly manipulate DUP will substantially increase our understanding of the disease process in schizophrenia, even if they do not open up new therapeutic avenues. Research from Scandinavia has already demonstrated that a systematic program of early detection can shorten the DUP and lead to more patients receiving help at a less severe stage of their illness.⁵¹ The next challenge for early intervention services worldwide is to perform the large-scale clinical trials that will establish beyond a doubt whether shortening DUP improves prognosis.

Submitted for Publication: March 16, 2004; final revision received January 24, 2005; accepted January 31, 2005. Correspondence: Max Marshall, MD, The Lantern Centre, Vicarage Lane, Off Watling Street Road, Fulwood, Preston PR2 8DY, England (max.marshall@man.ac.uk).

Funding/Support: This research was supported by a grant from the UK Department of Health Policy Research Program, London.

Acknowledgment: We thank Mark Fenton, MA, and Clive Adams, MD, of the Cochrane Schizophrenia Group for their help with the search strategy.

REFERENCES

- Norman R, Malla AK. Duration of untreated psychosis: a critical examination of the concept and its importance. *Psychol Med.* 2001;31:381-400.
- Sheitman B, Lieberman JA. The natural history and pathophysiology of treatment resistant schizophrenia. J Psychiatr Res. 1998;32:143-150.
- Wyatt R, Henter I. Rationale for the study of early intervention. Schizophr Res. 2001;51:69-76.
- Edwards J, McGorry PD. Implementing Early Intervention in Psychosis: A Guide to Establishing Early Psychosis Services. 1st ed. London, England: Martin Dunitz; 2002.
- Department of Health (UK). The NHS Plan: A Plan for Investment, a Plan for Reform. London, England: Dept of Health; 2000.
- Ho B, Andreasen N. Long delays in seeking treatment for schizophrenia. Lancet. 2001;357:898-899.
- Lincoln C, McGorry PD. Pathways to care in early psychosis: clinical and consumer perspectives. In: McGorry PD, Jackson HJ, eds. *The Recognition and Management of Early Psychosis: A Preventive Approach*. 1st ed. Cambridge, England: Cambridge University Press; 1999:51-79.
- Wyatt R. Early intervention with neuroleptics may decrease the long-term morbidity of schizophrenia. Schizophr Res. 1991;5:201-202.
- Browne S, Larkin C, O'Callaghan E. Outcome studies in schizophrenia. Ir J Psychol Med. 1999;16:140-144.
- Verdoux H, Liraud F, Bergey C, Assens F, Abalan F, van Os J. Is the association between duration of untreated psychosis and outcome confounded? a two year follow-up study of first-admitted patients. *Schizophr Res.* 2001;49:231-241.
- American Psychiatric Association. Diagnostic and Statistical Manual of Mental Disorders, Third Edition. Washington, DC: American Psychiatric Association; 1980.
- Endicott J, Spitzer RL, Fleiss JL, Cohen J. The Global Assessment Scale: a procedure for measuring overall severity of psychiatric disturbance. *Arch Gen Psychiatry*. 1976;33:766-771.
- Marshall M, Lockwood L, Bradley C, Adams C, Joy C, Fenton M. Unpublished rating scales: a major source of bias in randomised controlled trials of treatments for schizophrenia. *Br J Psychiatry*. 2000;176:249-253.

- Comprehensive Meta-Analysis Version 1.0.23. Available at: http://www .Meta-Analysis.com. Accessed February 13, 2004.
- Altman DG. Practical Statistics for Medical Research. London, England: Chapman & Hall; 1991.
- Cannon-Spoor HE, Potkin SG, Wyatt RJ. Measurement of premorbid adjustment in chronic schizophrenia. *Schizophr Bull.* 1982;8:470-484.
- Abel M-B. Early detection of first-episode psychotic patients [abstract]. Nord J Psychiatry. 2004;58:71.
- Chen EYH, Dunn ELW, Chen RYL, Chung KF, Tang WN. Duration of untreated psychosis and symptomatic outcome amongst first episode schizophrenic patients in Hong Kong [abstract]. Schizophr Res. 1999;36:15.
- Grawe R, Levander S, Kruger M. Incidence, clinical characteristics, and shortterm outcome of first-episode schizophrenia. *Nord J Psychiatry*. 1991;45:383-390.
- Helgason L. Twenty years' follow-up of first psychiatric presentation for schizophrenia: what could have been prevented? *Acta Psychiatr Scand.* 1990;81: 231-235.
- Johnstone E, Crow TJ, Johnson AL, MacMillan JF. The Northwick Park study of first episodes of schizophrenia, I: presentation of the illness and problems relating to admission. *Br J Psychiatry*. 1986;148:115-120.
- Kauranen A, Seikkula J, Alakare B. The change of social network of first episode psychotic patients in a network oriented treatment. *Psykologia*. 2000;35:403-415.
- Oosthuizen PP, Emsley RA, Maritz JS, Turner JA, Keyter N. Incidence of tardive dyskinesia in first-episode psychosis patients treated with low-dose haloperidol. *J Clin Psychiatry*. 2003;64:1075-1080.
- Uchida S. A study on relapse of schizophrenic patients: 10 year follow-up investigation after initial admission [in Japanese]. *Seishin Shinkeigaku Zasshi*. 1996; 98:299-319.
- Verghese A, Dube K, John J, Menon D, Sarada Menon M, Rajkumar S, Richard J, Sethi BB, Trivedi JK, Wig NN. Factors associated with the course and outcome of schizophrenia: a multicentred follow-up study, I: objectives and methodology. *Indian J Psychiatry*. 1985;27:201-206.
- Barnes T, Hutton SB, Chapman MJ, Mutsatsa S, Puri BK, Joyce EM. West London first-episode study of schizophrenia: clinical correlates of duration of untreated psychosis. *Br J Psychiatry*. 2000;177:207-211.
- Drake RJ, Haley CJ, Akhtar S, Lewis SW. Causes and consequences of duration of untreated psychosis in schizophrenia. *Br J Psychiatry*. 2000;177:511-515.
- Bottlender R, Strauss A, Moller H. Impact of duration of symptoms prior to first hospitalization on acute outcome in 998 schizophrenic patients. *Schizophr Res.* 2000;44:145-150.
- Bottlender R, Sato T, Jager M, Groll C, Strau A, Moller HJ. The impact of duration of untreated psychosis and premorbid functioning on outcome of first inpatient treatment in schizophrenic and schizoaffective patients. *Eur Arch Psychiatry Clin Neurosci.* 2002;252:226-231.
- Fuchs J, Steinert T. Duration of untreated psychosis (DUP): a useful predictor of outcome in schizophrenia [in German]? *Fortschr Neurol Psychiatr.* 2004;72: 79-87.
- Browne S, Clarke M, Gervin M, Waddington J, Larkin C, O'Callaghan E. Determinants of quality of life at first presentation with schizophrenia. *Br J Psychiatry*. 2000;176:173-176.
- Wiersma D, Nienhuis F, Slooff CJ, Giel R. Natural course of schizophrenic disorders: a 15-year followup of a Dutch incidence cohort. *Schizophr Bull.* 1998; 24:75-85.
- Huber G, Gross G, Schuttler R. A long-term follow-up study of schizophrenia: psychiatric course of illness and prognosis. *Acta Psychiatr Scand.* 1975;52: 49-57.
- Kalla O, Aaltonen J, Wahlstrom J, Lehtinen V, Garcia Cabeza I, Gonzalez de Chavez M. Duration of untreated psychosis and its correlates in first-episode psychosis in Finland and Spain. Acta Psychiatr Scand. 2002;106:265-275.
- Larsen TK, Moe LC, Vibe-Hansen L, Johannessen JO. Premorbid functioning versus duration of untreated psychosis in 1 year outcome in first-episode psychosis. *Schizophr Res.* 2000;45:1-9.
- Melle I, Larsen TK, Haahr U, Friis S, Johannessen JO, Opjordsmoen S, Simonsen E, Rund BR, Vaglum P, McGlashan T. Reducing the duration of untreated first-episode psychosis: effects on clinical presentation. *Arch Gen Psychiatry*. 2004;61:143-150.
- Verdoux H, Liraud F, Gonzales B, Fournet O, Pauillac P, Assens F, Abalan F, Beaussier JP, Gaussares C, Etchegaray B, Bourgeois M. Short-term outcome in first admission for psychosis [in French]. *Encephale*. 1999;25:213-220.
- 38. Ucok A, Polat A, Genc A, Cakir S, Turan N. Duration of untreated psychosis may

predict acute treatment response in first-episode schizophrenia. *J Psychiatr Res.* 2004;38:163-168.

- Addington J, Van Mastrigt S, Addington D. Duration of untreated psychosis: impact on 2-year outcome. *Psychol Med.* 2004;34:277-284.
- Black K, Peters L, Rui Q, Milliken H, Whitehorn D, Kopala L. Duration of untreated psychosis predicts treatment outcome in an early psychosis program. *Schizophr Res.* 2001;47:215-222.
- Malla AK, Norman RMG, Manchanda R, Ahmed MR, Scholten D, Harricharan R, Cortese L, Takhar J. One year outcome in first episode psychosis: influence of DUP and other predictors. *Schizophr Res.* 2002;54:231-242.
- Haas G, Sweeney JA. Premorbid and onset features of first-episode schizophrenia. Schizophr Bull. 1992;18:373-386.
- Loebel AD, Lieberman JA, Alvir JM, Mayerhoff DI, Geisler SH, Szymanski SR. Duration of psychosis and outcome in first-episode schizophrenia. *Am J Psychiatry*. 1992;149:1183-1188.
- Ho B, Andreasen NC, Flaum M, Nopoulos P, Miller D. Untreated initial psychosis: its relation to quality of life and symptom remission in first-episode schizophrenia. *Am J Psychiatry*. 2000;157:808-815.
- Szymanski S, Cannon TD, Gallacher F, Erwin RJ, Gur RE. Course of treatment response in first-episode and chronic schizophrenia. *Am J Psychiatry*. 1996; 153:519-525.

- Craig T, Bromet EJ, Fennig S, Tanenberg-Karant M, Lavelle J, Galambos N. Is there an association between duration of untreated psychosis and 24-month clinical outcome in a first-admission series? *Am J Psychiatry*. 2000;157:60-66.
- Keshavan MS, Haas G, Miewald J, Montrose DM, Reddy R, Schooler NR, Sweeney JA. Prolonged untreated illness duration from prodromal onset predicts outcome in first episode psychoses. *Schizophr Bull*. 2003;29:757-769.
- Fresan A, Apiquian R, Ulloa RE, Loyzaga C, Nicolini H, Gomez L. Premorbid functioning by gender and its relationship with duration of untreated psychosis in first psychotic episode [in Spanish]. *Actas Esp Psiquiatr.* 2003;31:53-58.
- Carbone S, Harrigan S, McGorry P, Curry C, Elkins K. Duration of untreated psychosis and 12-month outcome in first-episode psychosis: the impact of treatment approach. *Acta Psychiatr Scand.* 1999;100:96-104.
- Tirupati NS, Rangaswamy T, Raman P. Duration of untreated psychosis and treatment outcome in schizophrenia patients untreated for many years. *Aust N Z J Psychiatry*. 2004;38:339-343.
- Larsen TK, McGlashan TH, Johannessen JO, Friis S, Guldberg C, Haah U, Horneland M, Melle I, Moe LC, Opjordsmoen S, Simonsen E, Vaglum P. Shortened duration of untreated first episode of psychosis: changes in patient characteristics at treatment. *Am J Psychiatry*. 2001;158:1917-1919.

Correction

Error in Byline. In the Original Article by Heinz et al titled "Correlation of Stable Elevations in Striatal µ-Opioid Receptor Availability in Detoxified Alcoholic Patients With Alcohol Craving: A Positron Emission Tomography Study Using Carbon 11–Labeled Carfentanil," published in the January issue of the ARCHIVES (2005;62:57-64), an error occurred in the byline on page 57. The byline should have appeared as follows: "Andreas Heinz, MD; Matthias Reimold, MD; Jana Wrase; Derik Hermann, MD; Bernhard Croissant, MD; Götz Mundle, MD; Bernhard M. Dohmen, MD; Dieter F. Braus, MD; Gunter Schumann, MD; Hans-Jürgen Machulla, MD; Roland Bares, MD; Karl Mann, MD."

Downloaded from www.archgenpsychiatry.com at Penn State Milton S Hershey Med Ctr, on October 28, 2005 ©2005 American Medical Association. All rights reserved.